

Victor Kekere¹, Henry K Onyeaka², Stanley Nkemjika¹, Queeneth Uwandu³, Ikenna A Dick⁴, Valentine Somto⁵, Olawale Ojo⁶, Tolulope Olupona¹ ¹One Brooklyn Health (Interfaith Medical Center), 2. MGH/ McLean Hospital 3. Geisinger Health System 4. Chicago State University 5. Community Health of South Florida 6. Indiana University School of Medicine

INTRODUCTION

- Excessive alcohol use remains a significant cause of morbidity and mortality in the United States.
- It is widely acknowledged that strong alcohol control policies are a crucial part of a comprehensive approach to reduce the adverse health and economic impacts of excessive alcohol use.
- Prior research has shown that public opinions on alcohol policies can drive legislative change. Although prior research has examined the link between political ideology and alcohol consumption patterns, less is known about how political affiliations may influence public opinions towards alcohol control policies.

OBJECTIVE

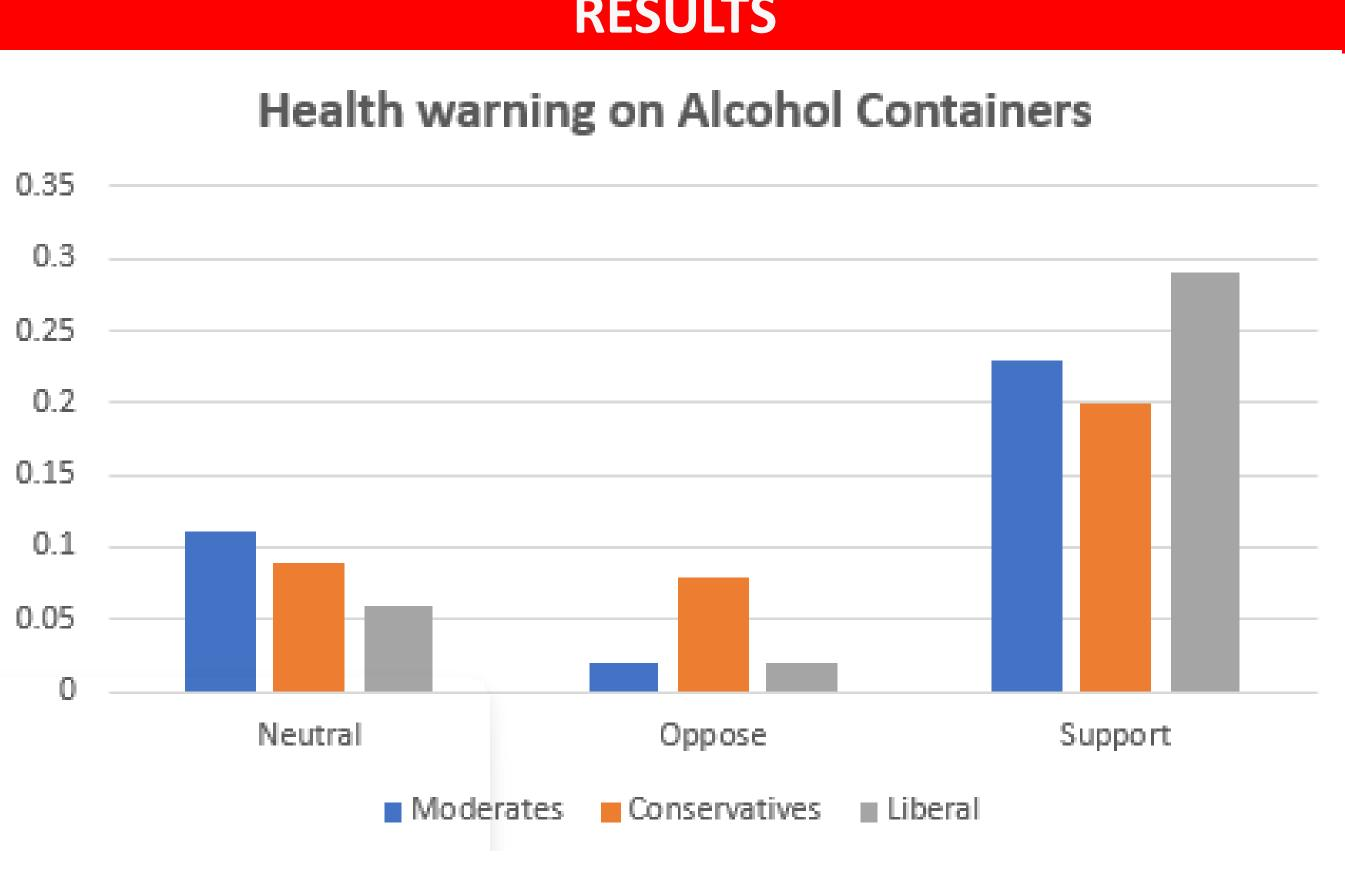
• To evaluate the relationship between political affiliation and various alcohol control policies

METHODS

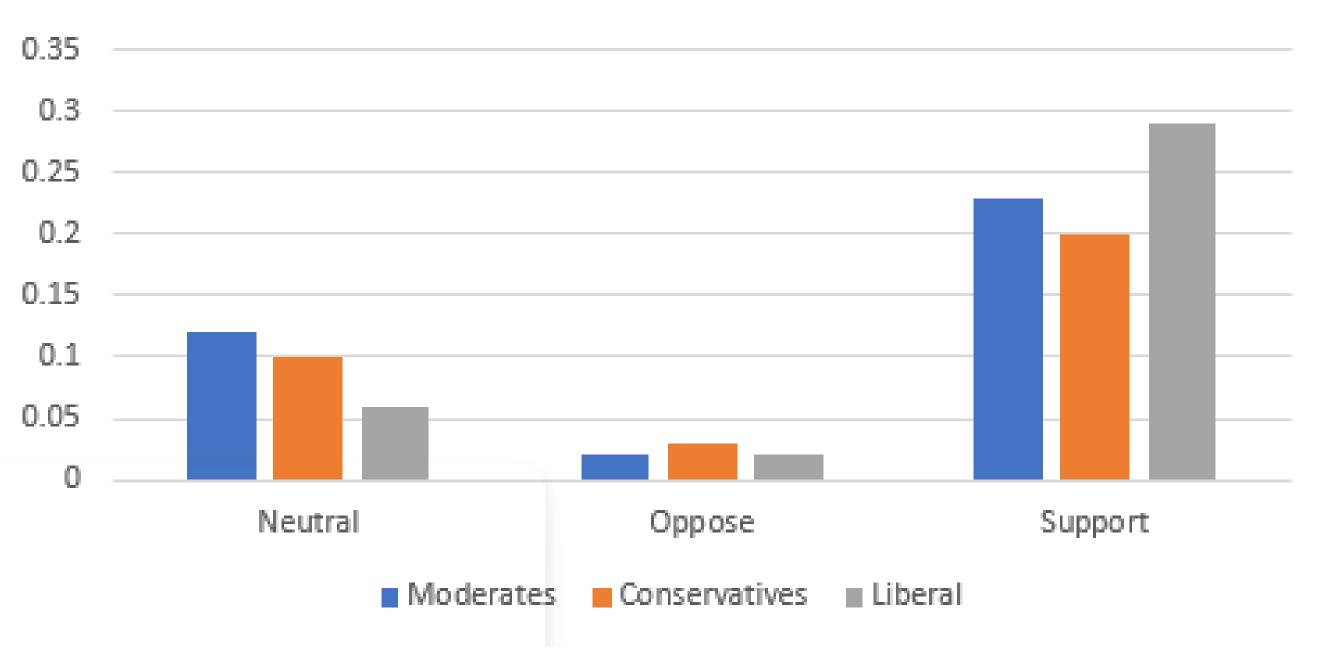
- Data for this study came from the 2020 edition of the Health Information National Trends Survey (HINTS 5, cycle 4). A sample of 3,865 adults aged 18yrs and above (48.6%) male) was analyzed using multinomial regression.
- Outcomes of interest were the support or opposition for various alcohol control policies, including: (i) banning outdoor advertising of alcohol such as on billboards and bus stops, (ii) requiring specific health warnings on alcohol containers and (iii) requiring alcohol containers to show the recommended drinking guidelines for keeping health risks low.
- The main explanatory variable was political affiliation.
- Analysis was adjusted for age, sex, self-reported race, alcohol use, education level, household annual income, BMI, marital status, and urban/rural residency.

EXPLORING THE ASSOCIATION BETWEEN POLITICAL AFFLIATION AND ALCOHOL CONTROL POLICIES.

RESULTS



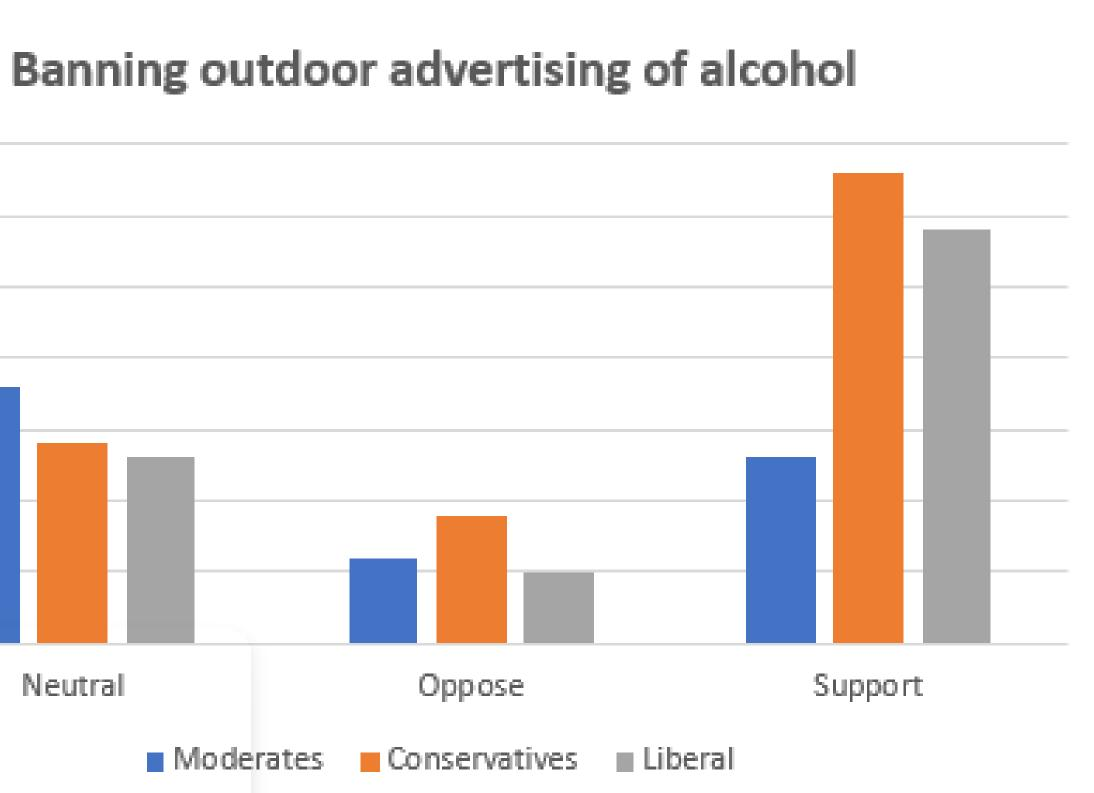
Require to show recommended drinking guidelines on alcohol containers



0.35 0.3 0.25 0.2 0.15 0.1 0.05

Moderates

Neutral



- 1.54; 95% CI, 1.18 2.00).
- low.
- alcohol.

- excessive alcohol use.
- pro-alcohol campaigns.
- 2000;21(3):303-327.
- sedJanuary16,2022.

- Download Data https://hints.cancer.gov/data/download-data.aspx



Interfaith Medical Center

DISCUSSION

• In the multinomial regression analysis, compared with moderates, those who held conservative or very conservative political views were more likely to oppose or strongly oppose requirements to have specific health warnings on alcohol containers (OR, 1.72; 95% CI, 1.15 -2.58) whereas very liberal and liberal participants were more likely to strongly support or support requirements to have specific health warnings on alcohol containers (OR,

Similar associations were observed for support or

opposition requiring alcohol containers to show the

recommended drinking guidelines for keeping health risks

However, both liberals and conservatives were more likely than moderates to support banning outdoor advertising of

CONCLUSION

Findings show the need to create more awareness of the essential role strong alcohol control policies may play in reducing the adverse health and economic impact of

It also suggest that political affiliations may influence the public opinions towards alcohol control policies.

• These differing political viewpoints should be considered when educating the public against industry-sponsored

REFERENCES

Slater MD, Lawrence F, Comello MLG. Media influence on alcohol-control policy support in the U.S. adult population: the intervening role of issue concern and risk judgments. J Health Commun.2009;14(3):262-275. doi:10.1080/10810730902805838

Wagenaar AC, Harwood EM, Toomey TL, Denk CE, Zander KM. Public opinion on alcohol policies in the United States: results from a national survey. J Public Health Policy.

Views of alcohol control policies in the 2000 National Alcohol Survey: What news for alcoholpolicydevelopmentintheUSanditsStates?:JournalofSubstanceUse:Vol12,No6.Acces

https://www.tandfonline.com/doi/abs/10.1080/14659890701262262?journalCode=ijsu2

Yakovlev PA, Guessford WP. Alcohol Consumption and Political Ideology: What's Party Got to Do with It?*. J Wine Econ. 2013;8(3):335-354. doi:10.1017/jwe.2013.23 2022. HINTS. Accessed January 16,